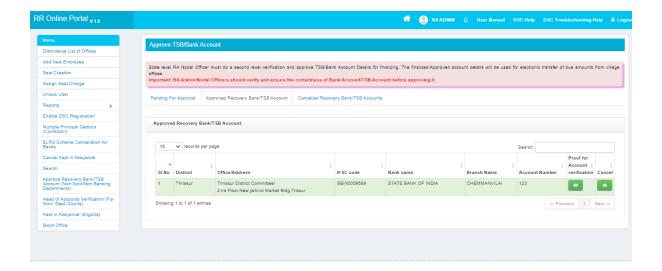
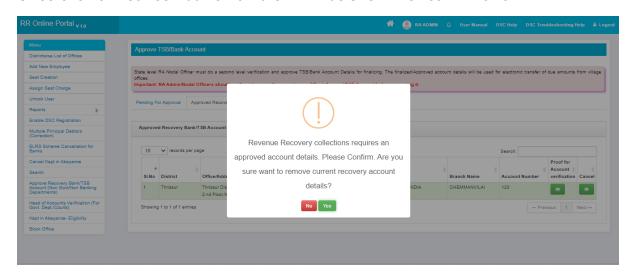
Recovery Bank Account Revision for Non Government Non Banking Requisition Authorities

1) RA Nodal Officer -> Approve Recovery Bank/TSB Account (Non Govt/Non Banking Department):

Approved Recovery Bank/TSB account details are listed in second tab. If new recovery account details need to be updated against an office, RA Nodal Officer has to cancel the current account details.



Once click on 'Cancel' button an alert will be shown for confirmation.

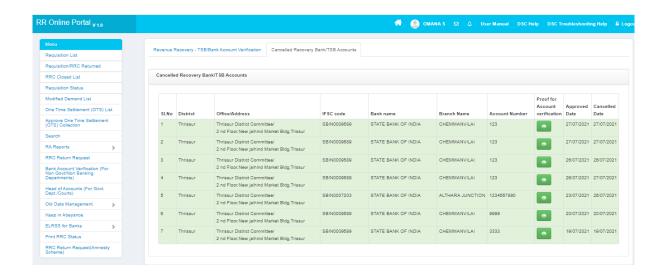


After confirmation, the current account details are cancelled and new account details addition is enabled for the particuar RA Approver. Cancelled recovery account details are listed in next tab.

Recovery Bank Account Revision for Non Government Non Banking Requisition Authorities

Cancelled Recovery Bank/TSB Account:

Cancelled account details are listed in RA Nodal Officer and RA Approver module for future reference.



2. RA Approver -> Bank Account Verification (For Non Govt/Non Banking Departments):

After cancelling of recovery account details by RA Nodal Officer, RA Approver can add new account details. Proof for recovery account details has to be uploaded along with account details. Following screen shows page to update new account details.

This new account details will be available for RA Nodal Officer for Approving.

Note: The new recovery Bank/TSB account will be reflected at Villages/Taluks for transfer of RR collection, only after its approval from RA Nodal Officer. System will always use the currently approved Bank/TSB account details whenever a collection happens.